

**ENVIRONMENTAL PRODUCT DECLARATION** 

### **ET 200SP HA** 2-/8-fold carrier modules

Type II according to ISO 14021 including life cycle impact assessment (LCIA)



## **General information**

This environmental product declaration (EPD) is based on the international standard ISO 14021 ("Environmental labels and declarations – Self declared environmental claims – Type II"). The data in this EPD has been evaluated on a full-scale life cycle assessment (LCA) study according to ISO 14040/44, taking into account the product category rules (PCR) for electronic and electrotechnical products and systems defined in EN 50693.

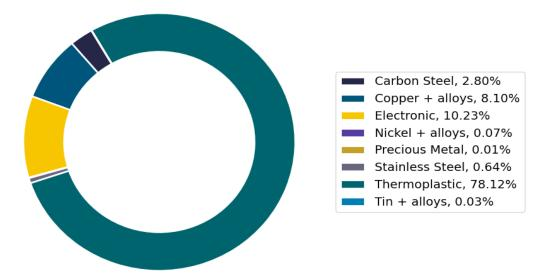
Siemens is dedicated to an environmentally conscious design of its products in line with IEC 62430 and has implemented an integrated management system according to ISO 9001, ISO 14001 and ISO 45001.

| Products            | All ET 200SP HA carrier modules 2- and 8-fold - please i<br>annex                                  |  |  |  |
|---------------------|--|--|--|--|
| Represented by      | 6DL1193-6GA00-0NN0   |  |  |  |
| Product Description | SIMATIC ET 200SP HA, carrier module 2-fold carrier for holding 2<br>I/O modules of the ET 200SP HA |  |  |  |
| Functional Unit     | Production of 1 pc ET 200SP HA and use over the reference service lifetime of 10 years.            |  |  |  |

#### **Material composition**

The following chart outlines the overall material composition of the calculated reference product. Product weight of 0.13 kg adds up with packaging weight of 0.08 kg to a total weight of 0.21 kg. Packaging consists of Box, Paper.

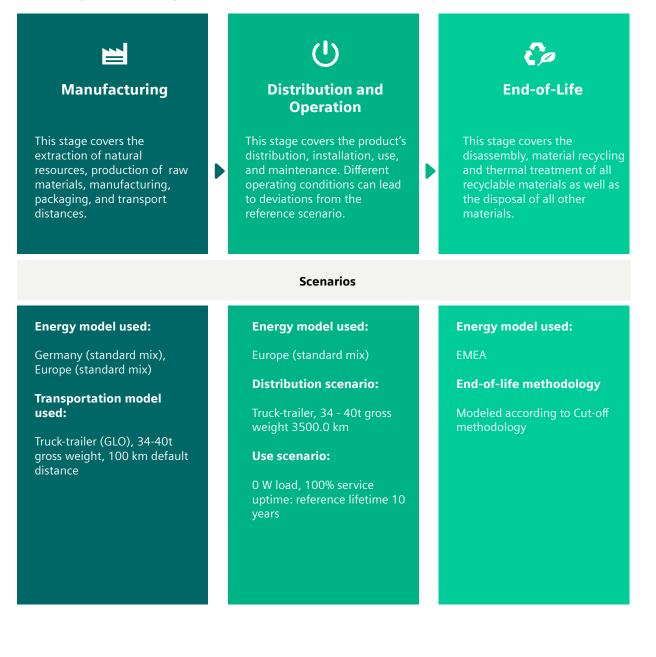
#### Product Weight 0.13 kg



#### Substance assessment

At Siemens, we are committed to the development and production of environmentally sound and sustainably produced equipment. This includes avoiding hazardous substances in our products without compromising their benefits for our customers. Please visit the following website to learn more about how we comply with product-related environmental regulations like RoHS, REACH, WEEE and others: Product Related Environmental Protection

#### Life cycle stages and reference scenarios



#### **Key environmental performance indicators**

The following impact categories characterize the product's environmental footprint. They have been calculated with LCIA methodology EF3.1; LCA tool: Green Digital Twin (GDT), Database: One Siemens LCA Database (based on MLC CUP 2023.2, formerly GaBi).

To ensure the high quality and completeness of the LCA results, Primary Data have been used whenever possible. Datasets for resources, such as electrical energy or natural gas, are chosen from the region where the device is produced and assembled. If primary data are not available, datasets reflecting state-of-the-art manufacturing technology are considered.

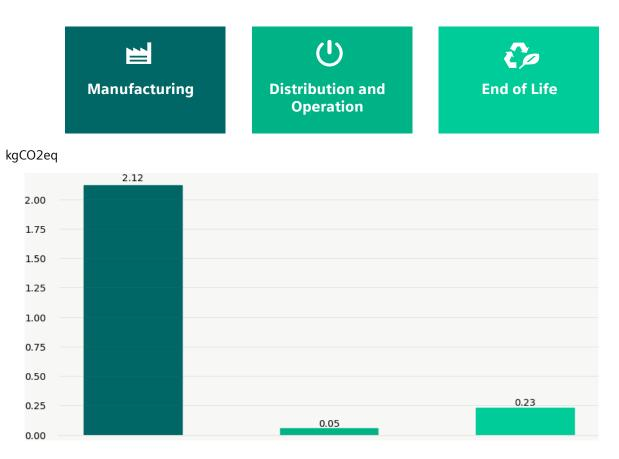
For products belonging to the same homogeneous product family range the following extrapolation criteria can be used to derive their corresponding environmental impacts:

| Impact Category                                | Unit                  | Total    | Manufacturing | Distribution | Operation | End of Life |
|--|-----------------------|----------|---------------|--------------|-----------|-------------|
| Acidification                                  | Mole of H+ eq         | 1.44E-02 | 1.43E-02      | 5.87E-05     | 0.00E+00  | 2.88E-05    |
| Climate change – total                         | kg CO2 eq             | 2.40E+00 | 2.12E+00      | 5.34E-02     | 0.00E+00  | 2.27E-01    |
| Climate change – fossil                        | kg CO2 eq             | 2.38E+00 | 2.10E+00      | 5.28E-02     | 0.00E+00  | 2.27E-01    |
| Climate change – biogenic                      | kg CO2 eq             | 2.33E-02 | 2.31E-02      | 2.26E-04     | 0.00E+00  | 1.28E-05    |
| Ecotoxicity, freshwater –<br>total             | CTUe                  | 2.09E+01 | 2.03E+01      | 4.99E-01     | 0.00E+00  | 3.78E-02    |
| Eutrophication, freshwater                     | kg P eq               | 2.20E-05 | 2.17E-05      | 1.91E-07     | 0.00E+00  | 1.42E-07    |
| Eutrophication, marine                         | kg N eq               | 1.81E-03 | 1.79E-03      | 1.86E-05     | 0.00E+00  | 7.55E-06    |
| Eutrophication, terrestrial                    | Mole of N eq          | 1.91E-02 | 1.88E-02      | 2.24E-04     | 0.00E+00  | 1.24E-04    |
| Human toxicity, cancer –<br>total              | CTUh                  | 1.06E-09 | 1.05E-09      | 1.03E-11     | 0.00E+00  | 2.31E-12    |
| Human toxicity, non-cancer<br>— total          | CTUh                  | 5.32E-08 | 5.26E-08      | 5.56E-10     | 0.00E+00  | 1.15E-10    |
| lonising radiation, human<br>health            | kBq U235 eq           | 9.40E-02 | 9.27E-02      | 1.98E-04     | 0.00E+00  | 1.10E-03    |
| Land Use                                       | dimensionless<br>(pt) | 1.28E+01 | 1.25E+01      | 2.98E-01     | 0.00E+00  | 2.12E-02    |
| Ozone depletion                                | kg CFC-11 eq          | 5.77E-09 | 5.77E-09      | 5.26E-15     | 0.00E+00  | 3.74E-14    |
| Particulate matter                             | Disease<br>incidences | 1.43E-07 | 1.42E-07      | 4.09E-10     | 0.00E+00  | 1.95E-10    |
| Photochemical ozone<br>formation, human health | kg NMVOC eq           | 5.49E-03 | 5.41E-03      | 5.03E-05     | 0.00E+00  | 2.14E-05    |
| Resource use, fossils                          | MJ                    | 3.04E+01 | 2.96E+01      | 7.04E-01     | 0.00E+00  | 7.28E-02    |
| Resource use, mineral and metals               | kg Sb eq              | 2.58E-04 | 2.58E-04      | 5.43E-09     | 0.00E+00  | 7.96E-10    |

| Impact Category | Unit                             | Total    | Manufacturing | Distribution | Operation | End of Life |
|-----------------|----------------------------------|----------|---------------|--------------|-----------|-------------|
| Water use       | m³ water eq<br>deprived<br>water | 5.18E-01 | 4.98E-01      | 6.00E-04     | 0.00E+00  | 1.98E-02    |

### **Climate Change**

This chart shows the overall impact of the product on climate change – total. The manufacturing phase is the lifecycle phase with the biggest overall impact. . Different operating conditions can lead to deviations from the reference scenario. The distribution stage of the reference product is not shown in the chart due to its relatively small contribution to climate change and its impact is included in the operation bar.





#### **End-of-Life results**

The end-of-life stage was modelled by shredding of the device, followed by sorting and material separation process.

It leads to:

- an overall product recyclability of up to 14% mainly due to metal content
- an energy recoverability of up to 78% from plastic materials
- a minimum disposal rate of 9%

The exact final values depend on the used recycling process and add up to 100%.

**Note:** The device should not be disposed of as unsorted municipal waste. Special treatment for specific components may be mandated by law or recommended for environmental reasons. Observe all local and applicable laws.

# Legal Disclaimer

### This Environmental Product Declaration (EPD) is for information purposes only. It is based upon the standards mentioned above.

This EPD does not warrant or guarantee the composition of a product or that the product will retain a particular composition for a particular period. Therefore, all warranties, representations, conditions, and all other terms of any kind whatsoever implied by statute or common law are – to the fullest extent permitted by applicable law – excluded.

#### Siemens therefore does not assume any liability for any error or for any consequence which may arise from the use of this information to the maximum extent under the law.

Please be aware that the data of this EPD cannot be compared with data calculated based upon product category rules (PCRs) other than the standards mentioned above. The values given are only valid within the context specified and cannot be used directly to draw up the environmental assessment of an installation.

Published by Siemens AG

**Digital Industries** 

Process Automation

Östliche Rheinbrückenstr. 50 76187 Karlsruhe, Deutschland

Subject to changes and errors.

The information given in this document only contains general descriptions and/or performance features which may not always specifically reflect those described, or which may undergo modification in the course of further development of the products. The requested performance features are binding only when they are expressly agreed upon in the concluded contract.

All product designations may be trademarks or product names of Siemens AG or other companies whose use by third parties for their own purposes could violate the rights of the owners.

© 2023 by Siemens AG, Berlin and Munich

## Annex

For other terminal modules "Key environmental performance indicators" please refer the following factors:

| Product            | Description  | Manufacturing | Distribution | Operation<br>based on<br>power loss | End-of-Life |
|--------------------|--|---------------|--------------|-------------------------------------|-------------|
| 6DL1193-6GC00-0NN0 | SIMATIC ET 200SP HA, carrier module 8-<br>fold carrier for holding 8 I/O modules of the<br>ET 200SP HA   | 4             | 4            | 0                                   | 4           |
| 6DL1193-6GC00-8NN0 | SIMATIC ET 200SP HA, 8-fold carrier<br>without Power Bus can only be operated<br>with light-gray or black terminal blocks, for<br>holding 8 I/O modules of the ET 200SP HA | 2,4           | 2,4          | 0                                   | 2,4         |